## Wellness and Prevention Solutions

The Science of Lifestyle, Epigenetics, and Health

# Health Risk Assessment

**Initial Report** 

Joe Bloggs

Dec 16, 2014

Lawrence Chiropractic Clinics 01785748677

Opening The Window To Wellness and Prevention

Report Prepared For: Joe Bloggs

Report Date: Dec 16, 2014

#### Health Risk Assessment Initial Report

#### Joe:

Congratulations on choosing to take a proactive role in your health. With the knowledge in your personalized Wellness and Prevention Health Risk Assessment report you will gain an understanding of the impact your past lifestyle choices have had on your current health risk status. Most importantly, this revolutionary report will enable you to use this information to predict whether you are heading toward the genetic expression of chronic health or chronic sickness in the future.

There are five questions that form the foundation of our revolutionary, unique, and evidence-based health risk assessment, report, and recommendations. These are:

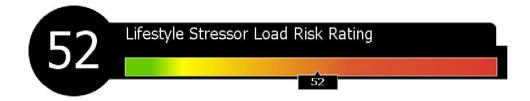
- 1. What is your current health risk status? (Identify your Health Risks)
- 2. What lifestyle stressors are CAUSING your current health risk status? (Identify the CAUSES of your Health Risks)
- 3. What is your predicted future health risk status? (Predict your Future Health Risk Status if you do not Address the Causes of your Health Risks)
- 4. What lifestyle choices and health resources do you **REQUIRE** for health recovery and your future Wellness and Prevention? (Identify the Solutions for your current Health Risks and Future Wellness and Prevention)
- 5. What is your ongoing health risk status? (Regular Wellness and Prevention Health Risk Assessments)

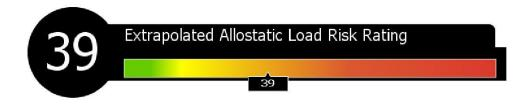
Joe your personalized **Wellness and Prevention Health Risk Assessment Report** answers these foundational questions for you.

**Report Prepared For:** Joe Bloggs **Report Date:** Dec 16, 2014

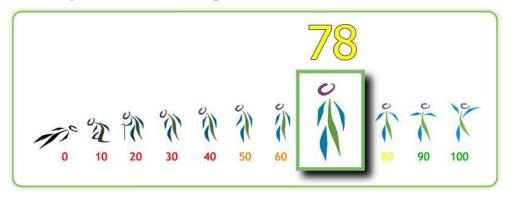
#### **HRA Summary**








#### Quality of Life Rating™



**Report Prepared For:** Joe Bloggs **Report Date:** Dec 16, 2014

#### Wellness & Prevention Index™ Score

59



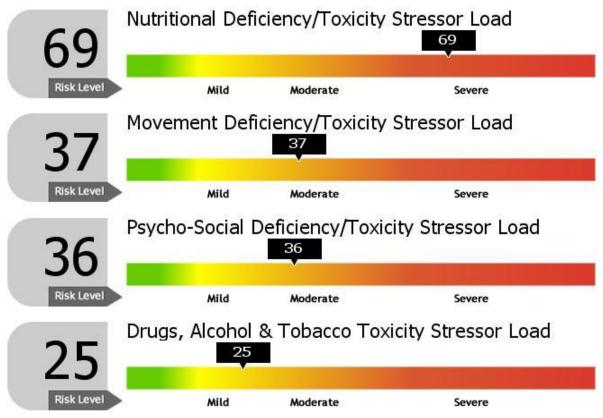
Report Prepared For: Joe Bloggs

Report Date: Dec 16, 2014

#### Lifestyle Stressor Load Risk Rating™



**Urgent Warning!** Your Lifestyle Stressor Load Risk Rating is **SEVERE**. Your current lifestyle habits are putting you at **SEVERE RISK** for sickness and disease. You need to take **URGENT ACTION** to change your lifestyle habits.



<sup>\*</sup>For a more detailed explanation of these results, please refer to the **HRA Report Interpretation** document.

**Report Prepared For:** Joe Bloggs **Report Date:** Dec 16, 2014

#### Lifestyle Stressor Load Risk Rating™ Raw Data Table

	Value	HRA Target Value	
Nutritional Deficiency/Toxicity Stressor Lo	ad		
Water Intake	3	5 cups per day	
Fruit Intake	2	5 servings per day	
Vegetable Intake	3	5 servings per day	
Omega-3 Intake	0	7 serv/wk - 1.5 grams daily	
Vitamin D Intake	0	7 serv/wk - 4000 IUs daily	
Probiotic Intake	0	7 serv/wk - 30 billion organisms daily	
Multivitamin-Mineral Intake	0	7 serv/wk	
Grain Intake	3	0 servings daily	
Dairy Intake	1	0 servings daily	
Non-Nutritional Food Intake	7	0 servings weekly	
Movement Deficiency/Toxicity Stressor Loa	ıd		
Aerobic Exercise	5	7 days/week 30 minutes daily	
Spinal Hygiene Exercises	0	7 days/week	
Resistance Exercise	1	3 times per week	
Maximal Effort Exercises	2	2 times per week	
Hours Sitting /Day	0	less than 3 hours	
Psycho-Social Deficiency/Toxicity Stressor	Load		
Hours of Restful Sleep /Day	7	8	
Stress Reduction Activity	0	7 days/week	
Gratitude Activity	0	7 days/week	
Level of Self Control	7	rating of 9 or higher	
Have Written Goals/Plans	No	yes	
Problem Solving Ability	8	rating of 9 or higher	
Level of Self-Rated Integrity	10	rating of 9 or higher	
Level of Self-Responsibility	10	rating of 9 or higher	
Quality of Internal Dialogue	8	rating of 9 or higher	
Evaluation/Use Core Values	8	rating of 9 or higher	
Evaluation/Use of Core Beliefs	8	rating of 9 or higher	
Drugs, Alcohol and Tobacco Toxicity Stress	or Load		
Alcohol Intake	3	0 servings/week	
Tobacco Use	0	0 uses/day	
Recreational Drug Use	0	0 uses/week	
Pain Medication Use	0	0 uses/week	
Sleep Medication Use	0	0 uses/week	
Digestive Medication Use	0	0 uses/week	
Elimination Medication Use	0	0 uses/week	
Allergies/Asthma/Skin Disorder Medication Use	1	0 uses/week	
Severe Risk Moderate	Risk	Mild Risk No/Low Risk	

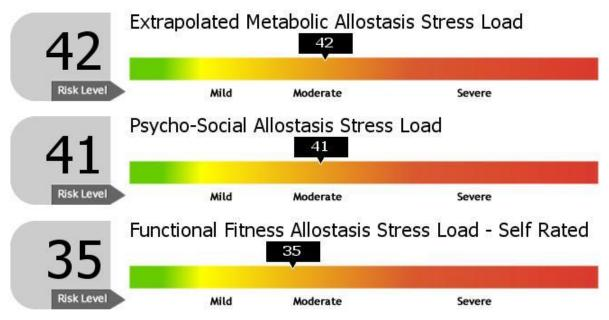
To Learn More About Improving Your Score, Click Here.

**Report Prepared For:** Joe Bloggs **Report Date:** Dec 16, 2014

#### Extrapolated Allostatic Load Risk Rating™



**Warning!** Your Allostatic Load Risk Rating is MODERATE. Your body and/or mind systems are showing signs of **SIGNIFICANT** allostasis and functional adaptation fatigue. Your current lifestyle habits are putting you at **SIGNIFICANT RISK** for sickness and disease. You need to take **IMMEDIATE ACTION** to change your lifestyle habits.



<sup>\*</sup>For a more detailed explanation of these results, please refer to the **HRA Report Interpretation** document.

Opening The Window To Wellness and Prevention

Report Prepared For: Joe Bloggs

Report Date: Dec 16, 2014


#### Extrapolated Allostatic Load Risk Rating™ Raw Data Table

	Value		HRA Target Value
BMI (172 cm   65 kg )	22		< 22
Aerobic Exercise	5		7 days/week 30 minutes daily
Aerobic Fitness	Continuously at a sw jogger's' pace	vift 'fit	Continuously at a swift 'fit jogger's' pace
Fruit Intake	2		5 servings per day
Vegetable Intake	3		5 servings per day
Alcohol Intake	3		0 servings/week
Tobacco Use	0		0 uses/day
Hours of Restful Sleep /Day	7		8
Diagnosed with Chronic Illness Diagnosed with Cholesterol and/or Blood Lipid Risk Factor	1 0		0 0
Diagnosed with Blood Sugar and/or Insulin Risk Factor	0		0
Diagnosed with High Blood Pressure	0		0
Psycho-Social Allostasis Stress Load			
	Answer		HRA Target Value
Level of Anxiety/Worry	8		rating of 1 or lower
Level of Sadness/Depression	3		rating of 1 or lower
Overall Psychological/Emotional Stress	8		rating of 1 or lower
Satisfaction with Work Environment	8		rating of 9 or higher
Satisfaction with Personal/Family Environment	8		rating of 9 or higher
Satisfaction with Social/Community Environment	8		rating of 9 or higher
Hours of Restful Sleep /Day	7		8
Functional Fitness Allostasis Stress Load	- Self Rated		
	Result		HRA Target Value
Aerobic Exercise	5		7 days/week 30 minutes daily
Aerobic Fitness	Continuously at a sw jogger's' pace	vift 'fit	Continuously at a swift 'fit jogger's' pace
Spinal Hygiene Exercises	0		7 days/week
Resistance Exercise	1		3 times per week
Maximal Effort Exercises	2		2 times per week
Severe Risk Modera	te Risk	Mild Risk	No/Low Risk

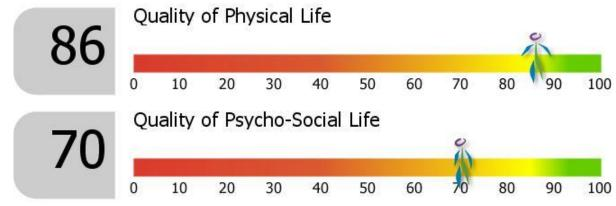
To Learn More About Improving Your Score, Click Here.

**Report Prepared For:** Joe Bloggs **Report Date:** Dec 16, 2014

#### Quality of Life Rating™



**Important!** Your Quality of Life score is MILDLY LOW. Your physical and emotional health is **IMPEDING** your ability to fully perform and enjoy the activities and relationships of your day to day life. You need to take the **REQUIRED ACTION** to change your physical and emotional lifestyle habits.



<sup>\*</sup>For a more detailed explanation of these results, please refer to the **HRA Report Interpretation** document.

Opening The Window To Wellness and Prevention

Report Prepared For: Joe Bloggs Report Date: Dec 16, 2014

#### Quality of Life Rating™ Raw Data Table

	Value	HRA Target Value
Self Rated Overall Physical Health	8	rating of 9 or higher
Hours of Restful Sleep /Day	7	8
Physical Energy Levels	7	rating of 9 or higher
Body Image	8	rating of 9 or higher
Days Per Week Experiencing Allergies/Asthma/Skin Disorders	1	0
Ability to Perform Daily Activities Without Limitation	9	rating of 9 or higher
Days Per Week with Physical Pain	0	0
Days Per Week With Digestive Problems	0	0
Days Per Week With Elimination Problems	0	0
Level of Sex Drive	7	rating of 9 or higher
Quality of Psycho-Social Life		
	Value	HRA Target Value
Overall Emotional/Mental Health	7	rating of 9 or higher
Satisfaction with Work Environment	8	rating of 9 or higher
Satisfaction with Personal/Family Environment	8	rating of 9 or higher
Satisfaction with Social/Community Environment	8	rating of 9 or higher
Overall Level of Self-Esteem	9	rating of 9 or higher
Overall Level of Hopefulness and Optimism	7	rating of 9 or higher
Overall Level of Gratitude	7	rating of 9 or higher
Level of Anxiety/Worry	8	rating of 1 or lower
Level of Sadness/Depression	3	rating of 1 or lower
Overall Life Satisfaction	8	rating of 9 or higher
Montal Vitality Loyals	7	rating of 9 or higher
mental vitality Levels		
Mental Vitality Levels Sufficiency of Resources	7	rating of 9 or higher

To Learn More About Improving Your Score, Click Here.

Opening The Window To Wellness and Prevention

**Report Prepared For:** Joe Bloggs **Report Date:** Dec 16, 2014

#### Wellness & Prevention Index™



**Warning!** Your Wellness and Prevention Index score is MODERATELY LOW. Your current lifestyle habits are putting you at **SIGNIFICANT RISK** of chronic illness, accelerated aging, and decreased quantity and quality of life. You need to take **IMMEDIATE ACTION** to change your lifestyle habits.



If you are not within the green area of the graph (a score of 90 or above) then, without lifestyle habit change, you are heading away from wellness and prevention and toward sickness, disease, and accelerated aging in the future. The further you are away from the green area of the graph the faster you are moving toward sickness, disease and accelerated aging.

Your revolutionary Wellness and Prevention Index<sup>™</sup> score is based on data from your individual Allostatic Load Risk Rating, Lifestyle Stressor Load Risk Rating and Quality of Life Rating. All this data is then weighted, combined, and analyzed to produce the most comprehensive, most early detective, and most predictive health rating in history: the Wellness and Prevention Index<sup>™</sup> Score.

Think of your individual Wellness and Prevention Index™ score as the single best direct indicator telling you where you are and where you are headed. Your score represents the combination of the most significant determining factors wrapped into a single direct rating of your current and predicted future health status.

\*For a more detailed explanation of these results, please refer to the **HRA Report Interpretation** document.

Opening The Window To Wellness and Prevention

**Report Prepared For:** Joe Bloggs **Report Date:** Dec 16, 2014

#### The Solution: How to Get and/or Stay Well into the Future

### Change Your Lifestyle: Change Your Gene Expression: Change Your Health!

Joe what is the ONLY solution to get and stay well into the future? To reduce your stress load; to reduce the rocks in your backpack, and to change the way you are expressing your genes! What is the ONLY way to reduce your stress load that is caused by unhealthy, stressful lifestyle habits? To replace unhealthy lifestyle habits with healthy lifestyle habits! To provide the sufficient resources your genes need to express health and stop exposing your genes to the burden of deficiencies and toxicities that lead to the expression of illness.

Joe you have the power to change your lifestyle, change your gene expression, change your health, and change your life! You have the power to decrease your Lifestyle Stressor Load Risk Rating, decrease your Extrapolated Allostatic Load Risk Rating, improve your Quality of Life Rating and improve your Wellness and Prevention Index™ Score and live a better, longer life!

How do you learn which choices are healthy and how to implement and SUSTAIN these healthy choices? You have several options:

- 1. Follow the recommendations of your practitioner Lawrence Chiropractic Clinics;
- 2. Utilize the guidance found in the "Improving My Score" section of your online system (there is a PDF document for each lifestyle stressor load listed on page 6); and/or
- 3. Talk to your practitioner Lawrence Chiropractic Clinics about the 90 Day Lifestyle Plan, the revolutionary new online program that provides everything you need to help you attain maximum improvement in your Wellness and Prevention Index.

In addition to the information and expertise provided by your practitioner Lawrence Chiropractic Clinics, the book "The Wellness & Prevention Paradigm" by Dr. James Chestnut is an excellent resource.

